



Advantages Of

Estar MLPE Microinverters



Intelligence

Component level monitoring - open a new era of efficient operation and maintenance: unattended



Efficient

Component level MPPT, to eradicate the short plate effect of wooden barrel; Wide working voltage range, extended power generation time and improved power generation efficiency



Security

DC side voltage is lower than 60V, without DC high voltage;
The inverter is provided with electrical isolation;
Enclosure protection grade: IP67




Reliable

Distributed architecture, no single point of failure, higher system reliability

Harvest the Yield for EACH of Your PV Modules Estar MLPE (Module-level Power Electronics)



Microinverter 4 in 1 unit



HERF-1200 / HERF-1600 / HERF-1800



High CEC Efficiency 96.5%



Easy installation, Plug click connection



External strong communication with DCU



Compliant with European/US/Asia/Aus grid standard and certification

	HERF-1200	HERF-1600	HERF-1800
Input Data (DC)			
Recommended module power (W)	240~420+	300~540+	370~670+
Peak power MPPT voltage range (V)	16~48	16~48	16~48
Start-up voltage (V)		22	
Operating voltage range (V)		16~60	
Maximum input voltage (V)		60	
Maximum input current (A)	4×13	4×13.5	4×14
No. of MPPTs		2	
No. of Inputs per MPPT		2	
Output Data (AC)			
Rated output power (VA)	1200	1600	1800
Rated output current (A)	5.22	6.96	7.83
Nominal output voltage/range (V)		230/180-270	
Nominal frequency/range (V)	50/45-55		
Power factor(adjustable)		0.8 leading0.8 lagging	
Total harmonic distortion		<3%	
Maximum units per branch	6*	4*	4*
Efficiency			
CEC peak efficiency	96.50%		
Nominal MPPT efficiency	99.50%		
Night power consumption (mW)	<50		
Mechanical Data			
Ambient temperature range (°C)	-40~+65		
Dimensions (W×H×D mm)	275×204.5×41.6		
Weight (kG)	4.9		
Enclosure rating	IP67		
Cooling	Natural convection		
Features			
Communication	Wireless_2.4G		
Isolation Type	High Frequency Transformers (Galvanically Isolated)		
Monitoring	Monitoring System		
Compliance	EN 50549-1: 2019, VDE-R-N 4105: 2018		


^{*1} Products marked with asterisks (*) use 10AWG cables, others use 12AWG cables.

 $^{^*2}$ Nominal voltage/frequency range can be changed due to the requirements of local power department.

^{*3} Refer to local requirements for exact number of microinverters per branch.



Microinverter 2 in 1 unit



HERF-600/HERF-800/HERF-1000



High CEC Efficiency 96.5%



Easy installation, Plug click connection



External strong communication with DCU



Compliant with European/US/Asia/Aus grid standard and certification

	HERF-600	HERF-800	HERF-1000
Input Data (DC)			
Recommended module power (W)	240~420+	300~540+	370~670+
Peak power MPPT voltage range (V)	16~48	16~48	16~48
Start-up voltage (V)		22	
Operating voltage range (V)		16~60	
Maximum input voltage (V)		60	
Maximum input current (A)	2×13	2×13.5	2×14.5
No. of MPPTs		2	
No. of Inputs per MPPT		2	
Output Data (AC)			
Rated output power (VA)	600	800	980
Rated output current (A)	2.61	3.48	4.26
Nominal output voltage/range (V)		230/180-270	
Nominal frequency/range (V)		50/45-55	
Power factor(adjustable)		0.8 leading0.8 lagging	
Total harmonic distortion		<3%	
Maximum units per branch	9	7	5
Efficiency			
CEC peak efficiency		96.50%	
Nominal MPPT efficiency	99.50%		
Night power consumption (mW)	<50		
Mechanical Data			
Ambient temperature range (°C)	-40~+65		
Dimensions (W×H×D mm)	260×197.5×35.6		
Weight (kG)	3.9		
Enclosure rating	IP67		
Cooling	Natural convection		
Features			
Communication	Wireless_2.4G		
Isolation Type	High Frequency Transformers (Galvanically Isolated)		
Monitoring	Monitoring System		
Compliance	EN 50549-1: 2019, VDE-R-N 4105: 2018		

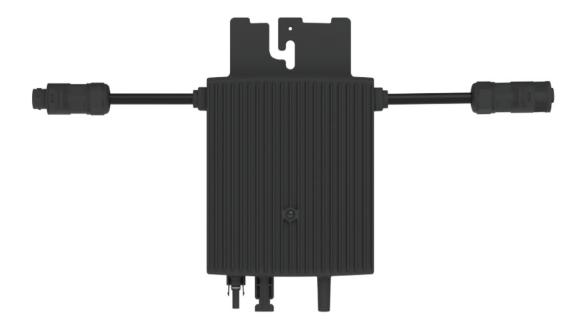
 $^{^{*}}$ 1 Products marked with asterisks (*) use 10AWG cables, others use 12AWG cables.

 $^{^*2}$ Nominal voltage/frequency range can be changed due to the requirements of local power department.

^{*3} Refer to local requirements for exact number of microinverters per branch.



Microinverter Single unit



HERF-300/HERF-400/HERF-500



High CEC Efficiency 96.5%



Easy installation, Plug click connection



External strong communication with DCU



Compliant with European/US/Asia/Aus grid standard and certification

	HERF-300	HERF-400	HERF-500
Input Data (DC)			
Recommended module power (W)	240~420+	300~540+	370~670+
Peak power MPPT voltage range (V)	16~48	16~48	16~48
Start-up voltage (V)		22	
Operating voltage range (V)		16~60	
Maximum input voltage (V)		60	
Maximum input current (A)	13	13.5	14.5
No. of MPPTs		1	
No. of Inputs per MPPT		1	
Output Data (AC)			
Rated output power (VA)	300	400	490
Rated output current (A)	1.3	1.74	2.13
Nominal output voltage/range (V)	230/180-270		
Nominal frequency/range (V)	50/45-55		
Power factor(adjustable)	0.8 leading0.8 lagging		
Total harmonic distortion		<3%	
Maximum units per branch	19	14	11
Efficiency			
CEC peak efficiency	96.50%		
Nominal MPPT efficiency	99.50%		
Night power consumption (mW)	<50		
Mechanical Data			
Ambient temperature range (°C)	-40~+65		
Dimensions (W×H×D mm)	165×197×31.1		
Weight (kG)	2.35		
Enclosure rating	IP67		
Cooling	Natural convection		
Features			
Communication	Wireless_2.4G		
Isolation Type	High Frequency Transformers (Galvanically Isolated)		
Monitoring	Monitoring System		
Compliance	EN 50549-1: 2019, VDE-R-N 4105: 2018		

^{*1} Products marked with asterisks (*) use 10AWG cables, others use 12AWG cables.

 $^{^*2}$ Nominal voltage/frequency range can be changed due to the requirements of local power department.

^{*3} Refer to local requirements for exact number of microinverters per branch.



Microinverter

Accessories









Name	Function	Applicable Models
AC Female Connector	AC female connector is provided to make AC end cable or AC extension cable.	ALL
2 AC Male Connector	AC male connector is provided to make AC end cable or AC extension cable.	ALL
3 AC Female End Cap	IP67 female end cap is provided to seal AC female connector of microinverter.	ALL
4 AC Male End Cap	IP67 male end cap is provided to seal AC male connector of microinverter.	ALL

Wireless Communication

for Both Microinverter & Cloud





	DCU
Communication to Microinverter ¹	
Туре	2.4G RF
Maximum distance (open space)	200m
Monitoring data limit from solar panels	992
Communication to Cloud	
Signal	WIFI(802.11b/g/n)²/Ethernet
Sample rate	Per 15 minutes
Communication to Meter	
Signal	RS485
Maximum distance (RS485 cable)	500m
Interaction	
LED	LED Indicator×3 - RUN, Cloud, MI
APP	Local APP
Power Supply (Adapter)	
Туре	External adapter
Adapter input voltage/frequency	100 to 240V AC / 50 or 60Hz
Adapter output voltage/current	5V/2A
Power consumption	2.5W (typical), 5W (maximum)
Mechanical Data	
Ambient temperature (°C)	-20~+55
Dimensions (W×H×D mm)	200×101×29
Weight (kG)	0.28
Installation options	Wall mounting/Desktop mounting
Features	
Compliance	EN60950-1, EN61000-3-2, EN61000-3-3, EN301489, EN300328, EN300440, RCM

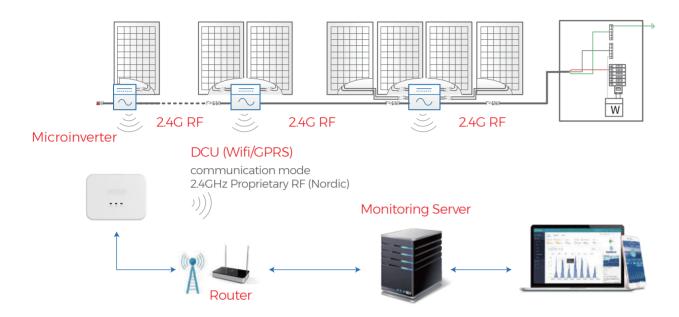
^{*1} If the DCU instalLation location is inside the metal box or under the metal/concrete roof, extended antenna will be suggested.

 $^{^{*}2}$ Depending on the installation environment, please refer to user manual for more details.



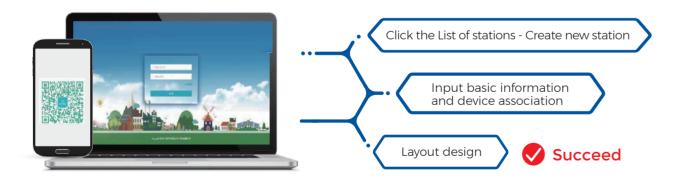
3rd Generation

Monitoring Platform



How to set up a monitoring system?

Download and access the monitoring application easily with the use of your Smartphone/Pad; each PV monitoring station will be setup in 3 easy steps



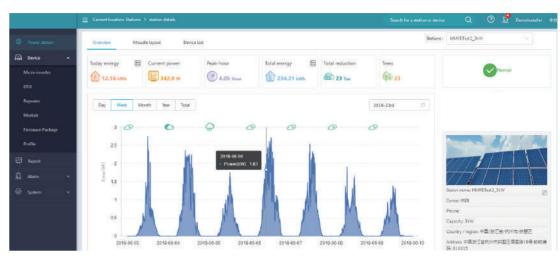


Privacy protection of personal information

Compliant with GDPR (the General Data Protection Regulation) of EU

Key features of new smart monitoring system

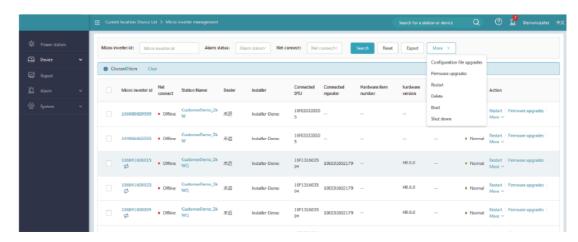
Module-level remote monitoring for microinverter's operating status in real time.



Availability for downloading module-level operating & failure report.



Smart operation for adding, cancelling, checking & revising power station data.



HERF

Global Applications

Asia



Residential Project in Malaysia 3kW







Residential Project in Indonesia 6kW Reside

Residential Project in Philippines 3kW

Africa




HERF

| Global Applications

Europe



Residential Project in Sweden 10kW



Residential Project in Poland 3kW

Residential Project in Sweden 10kW

North America

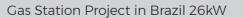




Residential Project in Mexico 5kW

South America







Residential Project in Argentina 5kW